## **COMMUNITY PROFILE**

Santee City, CA Geography: Place

60,022

2.74

21,244

\$100,216 66.3



Population Total

Average HH Size

2020 Total Households (U.S. Census)

2020 Diversity Index

2022 Median Household Income

14.5% 18.7% 66.7%

2022 Median Home Value

\$559,392 \$272,721 2022 Median Net

Worth

12,379

2022 Child Population

(Age < 18)

40 -

2022 Working-Age Population (Age 18-64)

37,261

2022 Senior Population (Age 65+)

7%

2010-13

7%

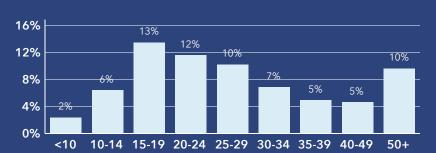
1990-99

10,381

Services

Blue Collar White Collar

Mortgage as Percent of Salary



Housing: Year Built

22%

34%

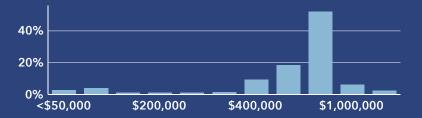
1970-79

14%





Home Value



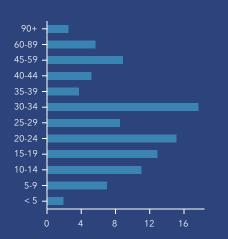
**Commute Time: Minutes** 

7%

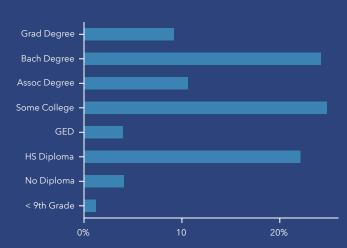
1950-59

2%

1%



**Educational Attainment** 



## Household Income

